## **Flexible Vertical Connectors**

920MOFLXV



1.0

# TECHLIGHTING

#### CONNECTORS

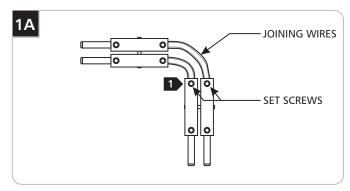
#### GENERAL PRODUCT INFORMATION:



This product is suitable for indoor dry locations only.

This product must be used with Tech Lighting MonoRail system only.

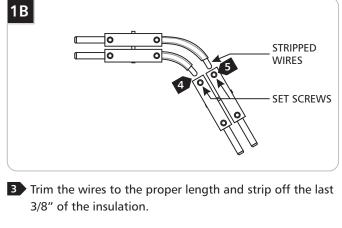
## Adjust the Angle



The joining wires on the flexible connectors are precut for a 90-degree bend. For any angle other than 90 degrees, follow these instructions to adjust the wires. Otherwise, skip ahead to section 2.


Loosen the inner set screws on one connector with an Allen wrench.

2 Pull the wires out of the connector.

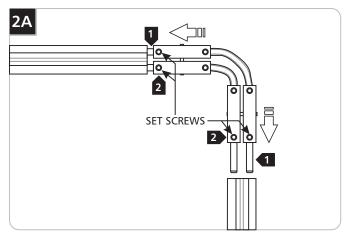


<sup>4</sup> Insert the stripped wires into the connector.

**5** Tighten the set screws with an Allen wrench to secure the wires.



## **Connect the Monorail Sections**





Tighten all four outer set screws with an Allen wrench. To avoid heat build up and corrosion, make sure all set screw connections are tight.

### SAVE THESE INSTRUCTIONS!



© 2008 Tech Lighting, L.L.C. All rights reserved. The "Tech Lighting" graphic is a registered trademark of Tech Lighting, L.L.C. Tech Lighting reserves the right to change specifications for product improvements without notification. A Generation Brands Company