## **Slimline Anchors**

920KTBPT0

700PRTT0

1.6



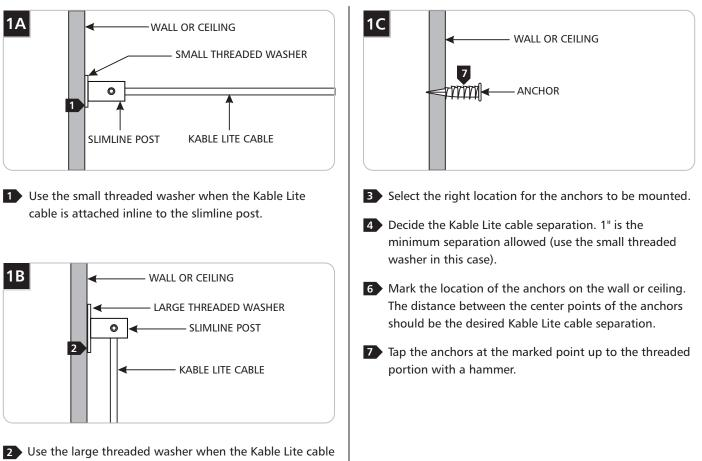
## **GENERAL PRODUCT INFORMATION:**

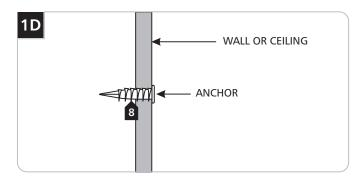


This product is suitable for indoor dry locations only.

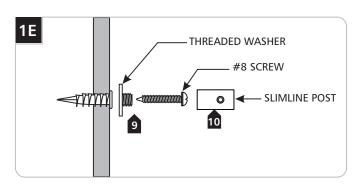
This product should be used with Tech Lighting Kable Lite turnbuckles at the other end.

## **Install the Slimline Anchors**

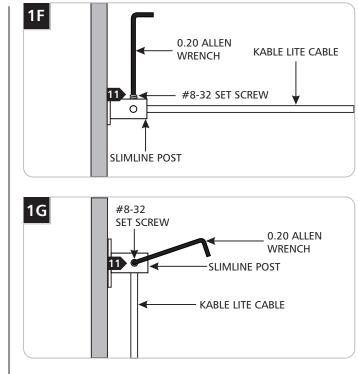




8 Screw the anchors in the rest of the way with a Phillips screwdriver.



- Attach the threaded washer to the anchor with the #8 screw.
- **10** Screw the slimline posts onto the threaded washers.



Insert one end of the Kable Lite cable into the slimline post and tighten the #8-32 set screws with the 0.20 Allen wrench to secure the wire. The other end of the cable should be attached to a turnbuckle.

## SAVE THESE INSTRUCTIONS!



© 2008 Tech Lighting, L.L.C. All rights reserved. The "Tech Lighting" graphic is a registered trademark of Tech Lighting, L.L.C. Tech Lighting reserves the right to change specifications for product improvements without notification. A Generation Brands Company